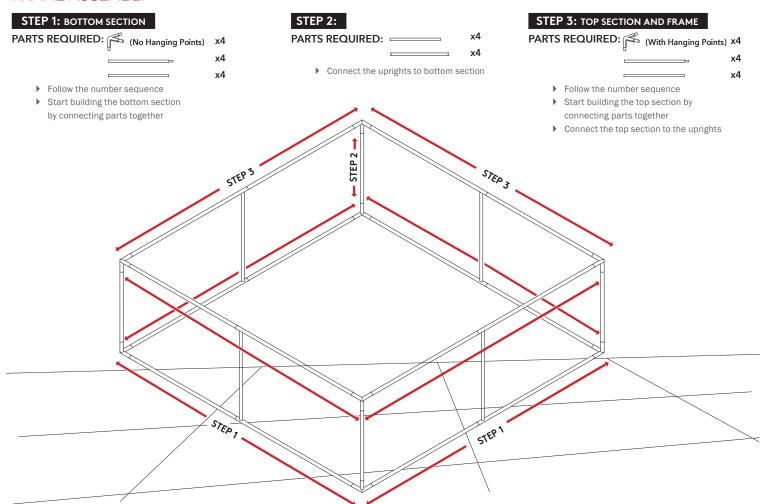
SIZE SPECIFICATIONS:

THIS INSTRUCTION SHEET IS APPLICABLE FOR SQUARE HANGING SIGN.

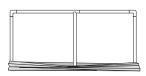
PARTS QTY 4 PCS. WITH HANGING POINTS 8 UPRIGHTS 4 4 4

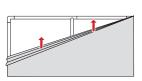
FRAME ASSEMBLY

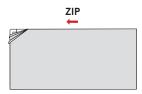


FABRIC INSTALLATION

- Make sure work area is clean of dirt and other materials that might damage or dirty the fabric. Use a drop cloth if possible & never use newsprint
- ▶ Put unzip fabric on the floor and open up the fabric.
- Put frame on top of fabric, make sure to match the button holes to the hanging points
- ▶ Pull the outside and inside fabric up and close zippers







This document contains proprietary information.

No portion may be disclosed to other, reproduced or used in any way without our written authorization.

©2018 McRae Imaging Inc.